



### Who can do?

- Matriculated Passed or Intermediate candidate can apply for this course
- University Graduates who are doing their graduation in the concerned fields
- Already working mechanical, electrical engineers, architects who are willing to update and learn the new features of CREO 3D Modeling.
- Who want to be good and reputable jobs in the market and are like to enhance their skills in CREO Software.

Invest in People the only Asset that Appreciates



www.3dedudcators.com info@3deducators.com

### 100,000+ Students have been Trained



100,000+ Students have been Trained

> since 1997



# **Table of Content**

Detail

Inauguration

Structure

**Topics & Time Allocation** 

Other Learning Activities

About the Program Designer & Instructor

Syllabus

100,000+ Students have been Trained

SINCE



#### About the Program Designer & Instructor

The "CREO 3.0 Parametric" Program has been designed by PTC and will be conducted the Senior Engineers who has more than seven years of experience in the field of 3D Modeling, Design, Development and Engineering..

The trainers are skilled and have been providing his services in industry for last 12 years and conducting so many different sessions of CREO and work or develop many real time applications for here and abroad.

At present, faculty is working in the same technology and working as a senior position in the renowned organization, further he is also involved with 3D EDUCATORS as trainer since many years.

#### Inauguration

The Training Program will be inaugurated by a senior member of 3DEducators.

#### Program Structure

No of classes per week	01 Class
Duration of each class	02 – Hour
Total Duration	32 Hours

#### **Other Learning Activities**

Classroom Assignments	02
Presentations by Trainees	01
Total Labs	16
Final Project	01

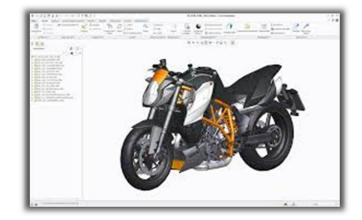
100,000+ Students have been Trained

> SINCE 1997



#### PTC Creo Parametric 3.0

PTC Creo Parametric 3.0 is a parametric modeling system that provides the powerful 3D CAD capabilities to create challenging design products. It uses proven technologies from Pro/ENGINEER and other hundreds of new capabilities for design productivity.



#### Reasons to Upgrade from Pro/ENGINEER to PTC Creo Parametric 3.0

PTC Creo Parametric 3.0 provides powerful, reliable & easy to use modeling tools that accelerate the product design process. There are different versions of PTC software that have different capabilities. Every new version of PTC software has enhanced revolution with great capabilities. There are top ten enhanced capabilities that attract PTC users to shift from Pro/ENGINEER to PTC Creo 3.0.

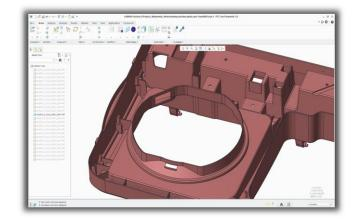
100,000+ Students have been Trained

> since 1997



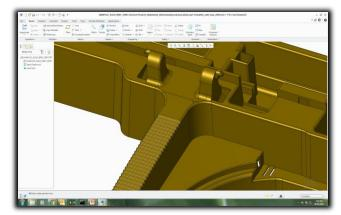
#### **1. Enhanced User Interface**

PTC Creo Parametric 3.0 has an enhanced user interface that is suitable for those who are using Pro/ENGINEER. User doesn't feel uncomfortable during work and feel similar to Pro/ENGINEER but with power full easy to use environment.



#### 2. Industry-Leading User Experience

PTC Creo Parametric 3.0 has revolutionized user interface that is Microsoft similar to world leading In Previous versions products. of Pro/Engineer, user felt uncomfortable during opening a lot of menus to activate just a single command. But now it is converted to ribbon user interface with a lot of command buttons.



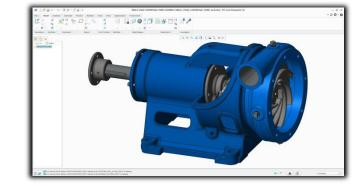
100,000+ Students have been Trained SINCE

997



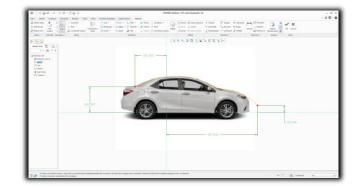
#### **3. Flexibility In Designing**

PTC Creo Parametric 3.0 has added flexibility in designing of complex freeform shapes with easy to use environment. The user feels relaxation in creating complicated freeform surfaces & shapes which were difficult and time consuming in previous versions of Pro/ENGINEER.



#### 4. 2D Conceptual Designing

PTC Creo Parametric 3.0 has converted it's 2D sketching environment like a free hand sketch. The user can create complex 3D models & surfaces using power full 2D sketcher. The user directly sketch on to a photo like tracing to create complex 3d shapes with easy to use environment.



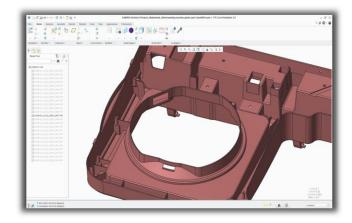
100,000+ Students have been Trained

> since 1997



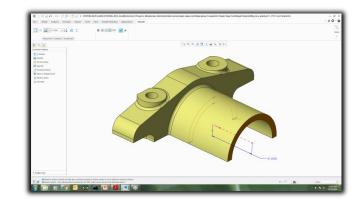
#### 5. Fast Sketching Productivity

PTC Creo Parametric 3.0 is revolutionary enhanced in creating fastest 3D model. The user now can create & change complex 3d features quickly which are fully parametric. Every command like extrude, revolve, sweep etc. was not easy in previous versions of Pro/ENGINEER as are in PTC Creo Parametric 3.0.



#### 6. Fast 3D Modeling

PTC Creo Parametric 3.0 has added more enhancements in core designing. The user now can create 3D part model faster than previous versions of Pro/ENGINEER. Many complex geometry commands like parallel blend, rotational blend, helical sweep etc. have additional controls & options to create complex 3D models.





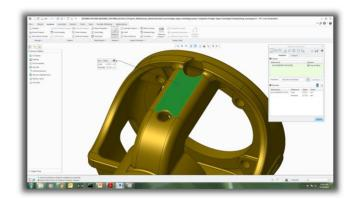
100,000+ Students have been Trained SINCE

997



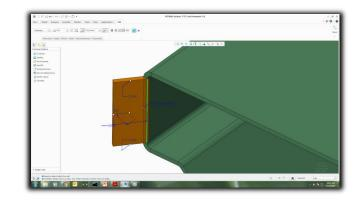
#### 7.3D Measurement

PTC Creo Parametric 3.0 provides an intelligent 3D measuring tool. The user can create & measure 3D model with relevant geometric information like area, volume, distance, diameter etc. with a new enhanced environment.



#### 8. Sheet metal Efficiency

PTC Creo Parametric 3.0 has now industry leading capabilities in sheet metal module. The user can make complicated sheet metal components with easy to use enhanced tools & commands that never were in previous versions of Pro/ENGINEER. All features that are used in sheet metal like bend, flange, sketch based form etc. are very robust and powerful.





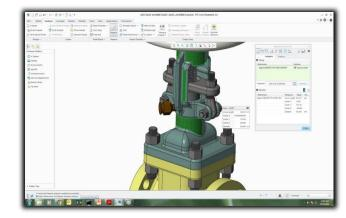
100,000+ Students have been Trained SINCE

997



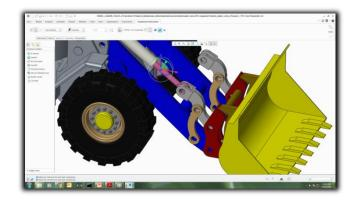
#### 9. Assembly Revolution

PTC Creo Parametric 3.0 is truly parametric software that updates every part in an assembly even a mere change occurred in designing. The user can create 3D sectioning in an easy way and if any problem occurs then PTC Creo 3.0 performs real-time interference within the checking of all parts assembly.



#### **10. Massive Assembly**

PTC Creo Parametric 3.0 is completely different than Pro/ENGINEER. The user can work on massive assembly faster up to 40 times. Component placement constraints & 3D dragger provide us powerful command to make massive assemblies with great performance.



100,000+ Students have been Trained

> since 1997



#### **Course Layout**

1	Introduction to the Creo Parametric Basic Modeling Process
2	Understanding Creo Parametric Concepts
3	Using the Creo Parametric Interface
4	Selecting Geometry, Features, and Models
5	Editing Geometry, Features, and Models
6	Creating Sketcher Geometry
7	Creating Sketches for Features
8	Creating Datum Features: Planes and Axes
9	Creating Extrudes, Revolves, and Ribs
10	Creating Sweeps and Blends
11	Creating Holes, Shells, and Draft
12	Creating Rounds and Chamfers
13	Group, Copy, and Mirror Tools
14	Creating Patterns
15	Measuring and Inspecting Models
16	Assembling with Constraints
17	Assembling with Connections
18	Exploding Assemblies
19	Drawing Layout and Views
20	Creating Drawing Annotations
21	Investigating Parent/Child Relationships
22	Resolving Failures
23	Making Project

100,000+ Students have been Trained

SINCE



### **ONLINE LIVE CLASSES FACILITY AVAILABLE**

- Instructor Led Training
- Real Time Presentations
- Interactive Classes
- Complete Notes and Other Stuff shall be provided through our Secure Student Login Member's Area
- For Online Live Classes, you may please download the Admission Form through our website http://www.3deducators.com. Fill it properly and attached the required document along with Picture and send back to info@3deducators.com with scanned fee submitted voucher in the bank.
- For Pakistan you may submit the fee at any MCB Branch with the title of "3D EDUCATORS-TRAINERS & CONSULTANTS".
- If you are outside Pakistan then you may transfer via Bank to Bank or any western union, Fast Track, Money Gram or else International Transfer Body.
- After Admission, if you don't have GMAIL Account then you are requested to kindly make one GMAIL Account and shared it info@3deducators.com. Then further correspondence shall be made by our institute official.
- Extra Bandwidth Charges shall be incurred.

### **DISTANCE NOT MATTER**

You can join in the live classes Sessions of 3D EDUCATORS – TRAINERS & CONSULTANTS from anywhere of the world.



100,000+ Students have been Trained

997



### **PRECAUTIONARY MEASURES**

- During Classes, you are requested to make sure that you are in isolated room, where no noise should be there except your voice.
- Kindly Switch Off your Cell Phone during the class, because it will disturb the quorum of class.
- If you have taken the admission in the course online lonely, then ethically it is recommended and suggested that you alone in the class.
- Recording of Lectures are not allowed at your end.

This world is emerging and growing in the 21st Century very rapidly because of latest and remarkable technologies and its advancement. Due to advancement of technology, we 3D EDUCATORS offer Live Interactive class sessions

3D EDUCATORS believe on Information Technology and its systems. Now you can also avail this facility at your home.

### **CONTACT US**

021-34141329, 0333-2402474 021-34857148

Get the Admission Form
Download Form

info@3deducators.com http://www.3deducators.com

MANAGEMENT 3D EDUCATORS TRAINERS & CONSULTANTS

Suite # 7, Nobel Heights, Opposite Sales Tax House, KDA Scheme # 7, Main University Road – Karachi Ph: 021-34857148, 021-34141329, 0333-2402474 info@3deducators.com, <u>http://www.3deducators.com</u>